

MONTHLY PRESSING REPORT Jun-2020

Dear All Cotton Friends,

Gujcot has collected pressing figures from all ginners and compiled data to serve whole trade. In this mission we get valuable support from many of our trade personalities. We Gujcot team is very thankful to all helping hands, who worked directly or indirectly, with their valuable support, we are able to put real time pressing figures. We thank all Gujarat Ginners for their cooperating with Gujcot team to share their pressing figures. We hope the whole Textile value Chain will be benefitted by these data and will help us in future to achieve our goal to serve our cotton trade.

Report Sponsors:

Click on Sponsor's Logo to visit Sponsor's Website









MONTHLY PRESSING REPORT Jun-2020

Summary

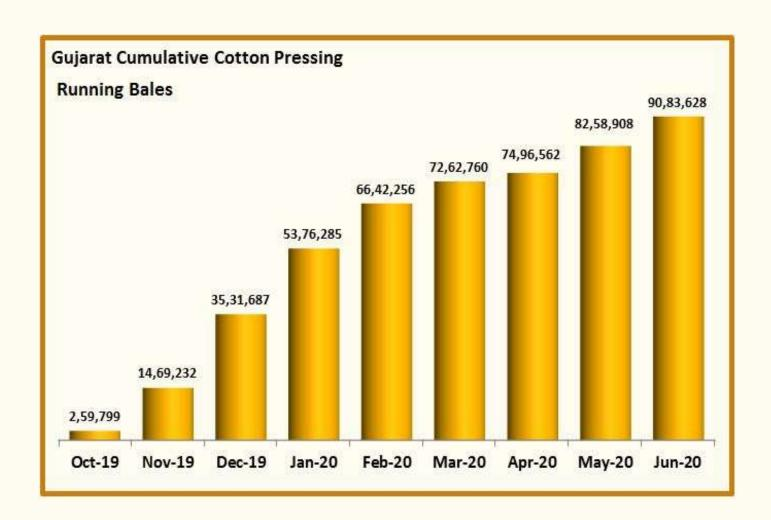
- During the month of June Gujarat has pressed 7,94,338 Running Bales of Shankar 6 and 30,382 Running Bales of V-797, Total 8,24,720. So, the statistical bales of 170 Kg. is 7,56,957 Bales of Shankar 6 and 28,952 Bales of V-797, Total 7,85,910.
- Cumulative Pressing in running bales till 30th Jun is 90,83,628 Bales (Shankar-6 89,01,646 Bales, V-797 1,81,982), which is equivalent to total 86,56,163 Bales of 170 Kgs. (Shankar 84,82,745 Bales, V-797 1,73,418).
- Average pressing per day was 27,491 Running Bales and 26,197 Bales 170 Kg. for 30 days.
- During the month of June Total active ginning factories were 325 (Saurashtra 238, North Gujarat 75, Main Line 6 and Kutch 6).
- Cumulative CCI Pressing till 30th June in Gujarat is around 11.00 Lakh Bales.

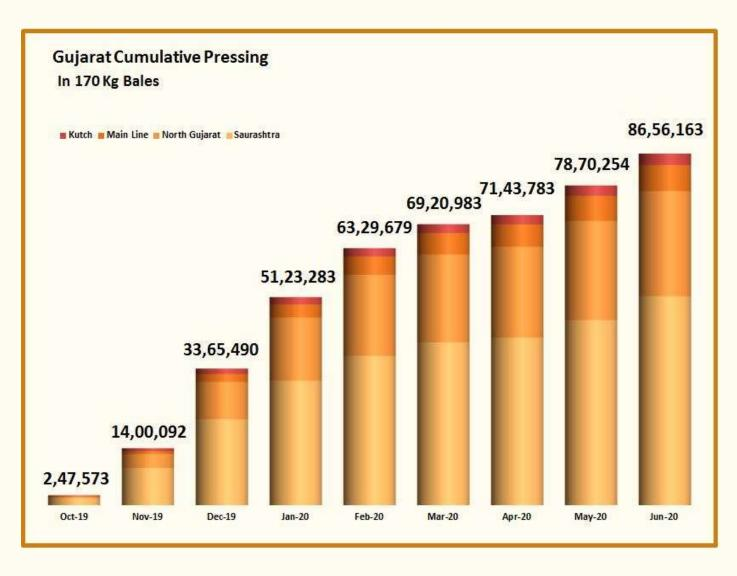


Gujcot Trade Association								
Gujarat Pressing Summary 30-Jun-2020								
2019-20	CUMULATIVE PRESSING (IN 170 Kgs)							
	Jun-19	Jun-19 May-20 Jun-20 M/M Change (In Bales) Y/Y Change (In Bales) Change (In %						
Shankar 6								
Saurashtra	51,21,640	45,51,642	51,38,027	5,86,386	16,387	0.32%		
North Gujarat	26,73,316	23,02,461	24,27,435	1,24,973	-2,45,882	-9.20%		
Main Line	5,12,985	6,20,814	6,39,777	18,964	1,26,792	24.72%		
Kutch	3,15,420	2,50,871	2,77,506	26,635	-37,914	-12.02%		
Total	86,23,362	77,25,788	84,82,745	7,56,957	-1,40,617	-1.63%		
		1			1			
V-797	2,09,967	1,44,466	1,73,418	28,952	-36,549	-17.41%		
Total	88,33,329	78,70,254	86,56,163	7,85,910	-1,77,166	-2.01%		
Remark: Daily Pressing Average 27,491 RB - 26,197 170 Kg Bales								

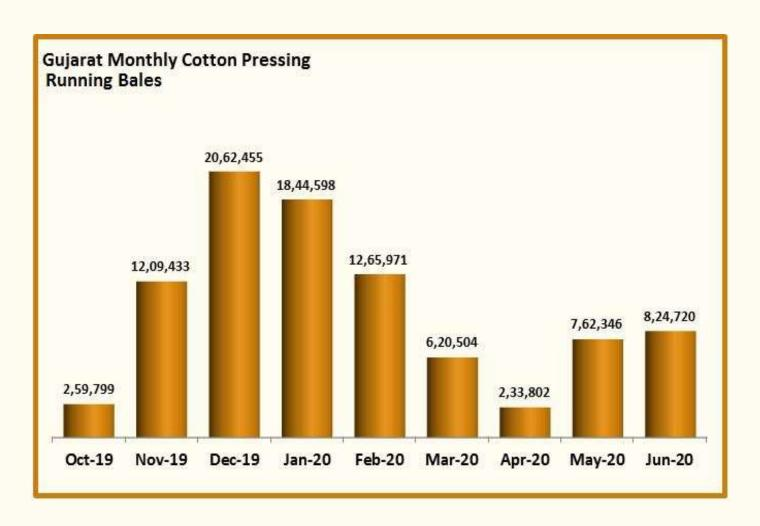
Pressing in Running Bales							
Zone	As On 30-	-Jun-2020 (Cu	mulative)	During Jun 2020 (Monthly)			
Zone	Shankar-6	V 797	Total	Shankar-6	V 797	Total	
Saurashtra	53,91,757	5,050	53,96,807	6,15,343		6,15,343	
North Gujarat	25,47,308	1,72,832	27,20,140	1,31,145	27,782	1,58,927	
Main Line	6,71,371		6,71,371	19,900		19,900	
Kutch	2,91,210	4,100	2,95,310	27,950	2,600	30,550	
Total	89,01,646	1,81,982	90,83,628	7,94,338	30,382	8,24,720	

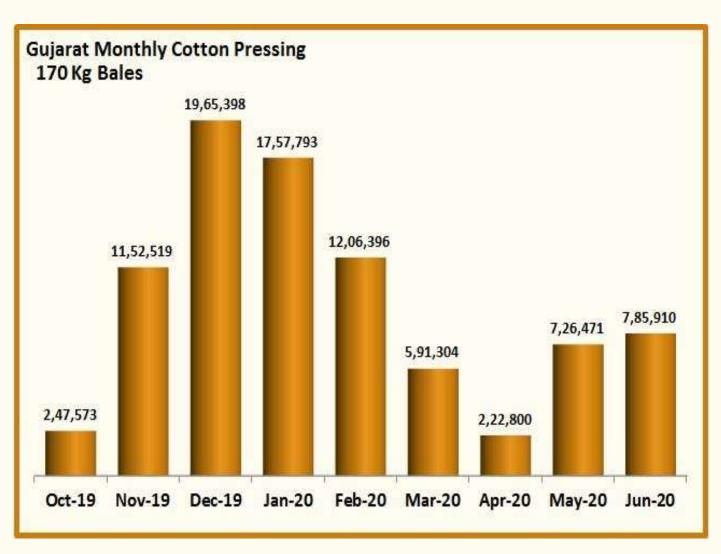




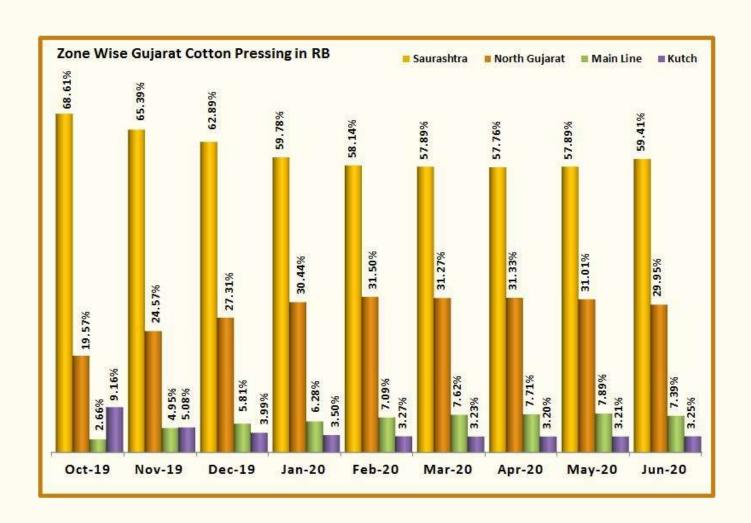


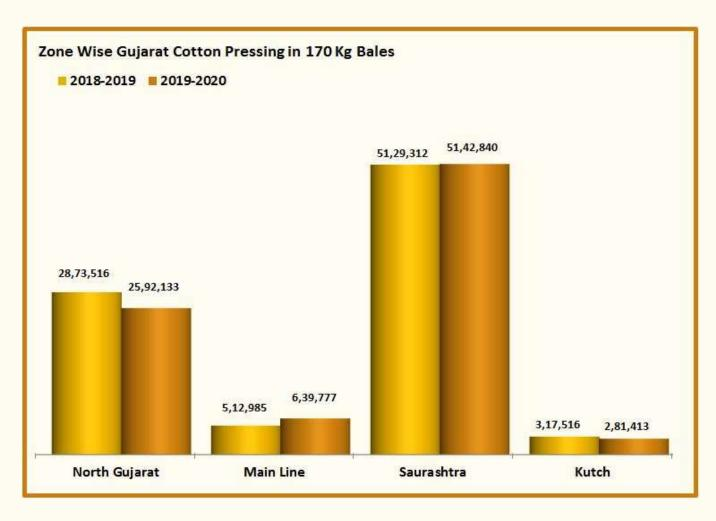
















		Saura	shtra			
Station	Jun-19	May-20	Jun-20	MoM Change	YoY Change	Fact. In Operation
Amreli	2,77,311	2,49,731	2,70,231	20,500	-7,080	12
Babra	2,28,100	2,60,700	2,91,300	30,600	63,200	13
Botad	4,82,000	4,72,700	5,28,540	55,840	46,540	34
Chotila	1,21,508	1,12,005	1,29,448	17,443	7,940	4
Chuda	22,908	32,000	32,500	500	9,592	1
Damnagar	6,300	9,000	9,000		2,700	
Dhasa	3,93,220	4,87,150	5,38,650	51,500	1,45,430	18
Dhoraji-Upleta	92,000	53,900	60,900	7,000	-31,100	2
Dhrangadhra-Halvad	2,57,075	2,25,300	2,35,707	10,407	-21,368	4
Gariyadhar	61,000	34,000	37,500	3,500	-23,500	4
Gondal	2,77,400	1,91,900	2,20,300	28,400	-57,100	9
Jamkandorna	15,700	19,300	24,500	5,200	8,800	1
Jamnagar-Falla	3,89,060	3,63,798	4,28,926	65,128	39,866	20
Jasdan	2,49,400	1,38,300	1,62,100	23,800	-87,300	7
Jetpur	57,500	41,000	43,500	2,500	-14,000	1
Kuvadava	41,500	36,700	45,600	8,900	4,100	3
Lakhtar	30,650	31,700	35,165	3,465	4,515	2
Limbdi	60,600	51,650	55,950	4,300	-4,650	2
Mahuva	1,35,800	1,27,420	1,35,520	8,100	-280	4
Manavadar	3,21,575	2,37,110	2,87,170	50,060	-34,405	30
Morbi	1,31,969	1,33,150	1,40,650	7,500	8,681	4
Palitana	20,000	29,700	30,500	800	10,500	1
Porbandar	8,800	8,700	9,950	1,250	1,150	2
Rajula	55,900	46,900	49,500	2,600	-6,400	3
Savarkundala	22,300	24,000	28,100	4,100	5,800	3
Shapar	2,05,100	1,40,400	1,67,600	27,200	-37,500	6
Surendranagar	2,45,700	1,79,000	2,09,000	30,000	-36,700	4
Talaja	1,46,850	1,92,900	2,16,500	23,600	69,650	11
Tankara-Neknam	3,96,950	3,82,300	4,37,500	55,200	40,550	14
Targhadi	1,95,800	1,28,950	1,44,800	15,850	-51,000	6
Tramba-Sardhar	48,000	36,000	41,000	5,000	-7,000	1
Una	71,335	71,300	76,500	5,200	5,165	6
Wankaner	3,13,300	2,32,800	2,72,700	39,900	-40,600	6
TOTAL	53,82,611	47,81,464	53,96,807	6,15,343	14,196	238



		North	Gujarat			
Station	Jun-19	May-20	Jun-20	MoM Change	YoY Change	Fact. In Operation
Visnagar	1,68,645	1,53,700	1,71,800	18,100	3,155	8
Vijapur-Mansa	5,06,100	3,60,971	3,63,571	2,600	-1,42,529	2
Harij	2,24,899	2,25,240	2,41,700	16,460	16,801	11
Radhanpur	51,114	39,900	39,900		-11,214	
Idar-Sabarkantha	17,305	17,826	17,826		521	
Idar-Raiya						
Himmatnagar	66,064	45,900	48,900	3,000	-17,164	1
Vadali-Sadatpura	9,000	8,100	8,100		-900	
Khedbrahma						
Kapadwanj	45,000	48,000	52,000	4,000	7,000	1
Viramgam	99,140	84,419	86,224	1,805	-12,916	5
Kadi	16,61,440	13,79,980	14,65,204	85,224	-1,96,236	30
Mandal-Bahucharaji	50,523	53,700	61,650	7,950	11,127	3
Bavla	9,950	26,300	28,500	2,200	18,550	1
Dholka	34,700	34,452	36,952	2,500	2,252	3
Dhandhuka	56,993	69,225	84,313	15,088	27,320	10
Talod	14,545	13,500	13,500		-1,045	
TOTAL	30,15,418	25,61,213	27,20,140	1,58,927	-2,95,278	75





MONTHLY PRESSING REPORT Apr-2020

			Main Line			
Station	Jun-19	May-20	Jun-20	MoM Change	YoY Change	Fact. In Operation
Karjan	1,10,550	96,762	1,08,862	12,100	-1,688	3
Dabhoi	7,500	13,400	16,400	3,000	8,900	1
Golagamdi	9,000	10,000	10,000		1,000	
Handod	49,400	79,500	79,500		30,100	
Bodeli	1,01,200	1,41,900	1,41,900		40,700	
Kosindra	27,700	35,600	35,600		7,900	
Pavijetpur	20,000	32,200	32,200		12,200	
Kaledia	1,21,600	1,21,897	1,21,897		297	
Palej	21,200	21,000	25,200	4,200	4,000	1
Bharuch	5,000	3,000	3,000		-2,000	
Mandala	29,818	16,654	17,254	600	-12,564	1
Nizar	15,000	25,000	25,000		10,000	
Hansot	4,200	6,950	6,950		2,750	
Badalpur	8,500	24,200	24,200		15,700	
Sinor	6,000	6,000	6,000			
Olpad	1,200	1,476	1,476		276	
Valiya	450	15,932	15,932		15,482	
TOTAL	5,38,318	6,51,471	6,71,371	19,900	1,33,053	6

	Kutch								
Station	Jun-19	May-20	Jun-20	MoM Change	YoY Change	Fact. In Operation			
Abdasa	12,500	13,200	13,950	750	1,450	1			
Anjar	2,14,232	1,74,200	2,01,400	27,200	-12,832	4			
Bhuj	50,317	26,160	26,160		-24,157				
Mandvi	42,547	39,100	39,100		-3,447				
Nakhatrana									
Rapar	13,600	12,100	14,700	2,600	1,100	1			
TOTAL	3,33,196	2,64,760	2,95,310	30,550	-37,886	6			





MONTHLY PRESSING REPORT Apr-2020

Again Team Gujcot thanks our direct and indirect helpers.

ta Verification

We are thankful to We are thankful to

Shri Manishbhai - Anjar Shri Jatinbhai - Vijapur

Shri Mukeshbhai Purohit Shri Sujalbhai

Nileshbhai - Manager SGA Shri Pravinbhai

Premjibhai - Manavadar Shri Jagdishbhai Soni

Kalpeshbhai - Manager Shri Chetanbhai Shree Gita Group - Morbi

Gujcot Trade Association Shri Kishorbhai - Talaja

Shri Jayntibhai -Botad

Once again thanks to whole Gujarat Cotton value chain for their co-operation.

For, Gujcot Trade Association For, Gujcot Trade Association

Akash Shah Ajay Shah

[President] [Secretary]

Report Sponsors:

Click on Sponsor's Logo to visit Sponsor's Website





